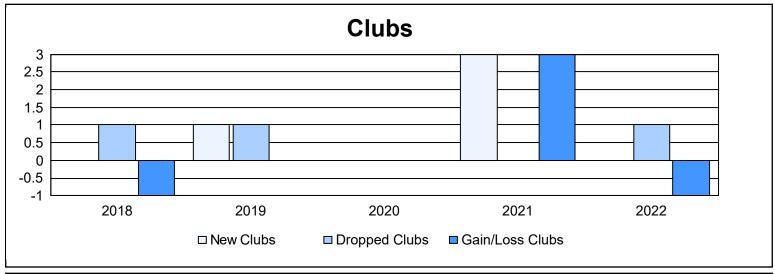
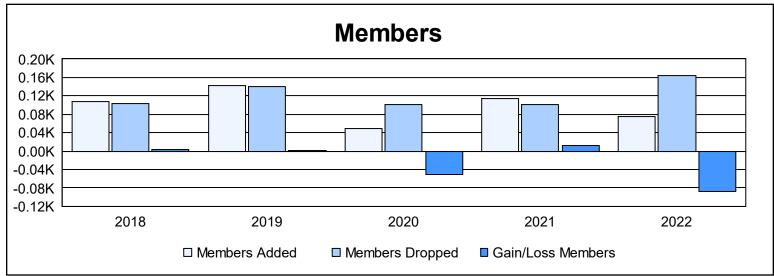
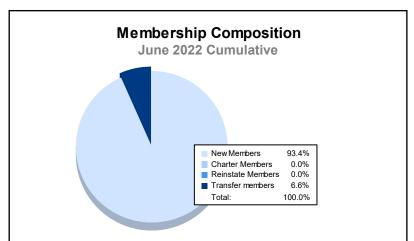
District 11 C2

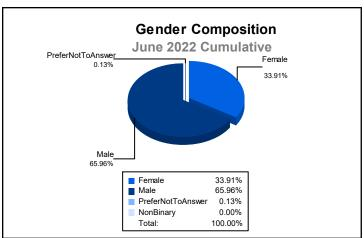
As of June 2022 Cumulative

Year	New Clubs	Dropped Clubs	Gain/ Loss Clubs	New Members	Charter Members	Reinstate Members	Transfer Members	Total Member Added	Total Members Dropped	Gain/ Loss Members
2017-2018	0	1	-1	103	0	3	2	108	104	4
2018-2019	1	1	0	99	24	15	5	143	141	2
2019-2020	0	0	0	47	0	1	2	50	101	-51
2020-2021	3	0	3	59	52	2	2	115	102	13
2021-2022	0	1	-1	71	0	0	5	76	164	-88
Average	1	1	0	76	15	4	3	98	122	-24









MBR0065 Page 2 of 2 8/10/2022 3:05:00PM